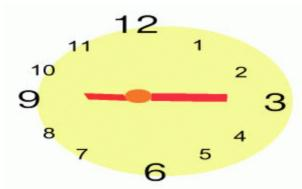
Telling the time

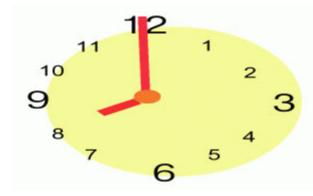
Look at the clocks below and write the correct times.

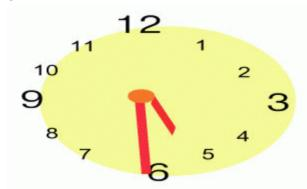
Tip: use 'It's...' at the start of the sentence, and a full stop at the end. For example: 'It's five to one.'

1.



2.



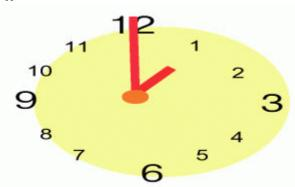


Telling the time


Look at the clocks below and write the correct times.

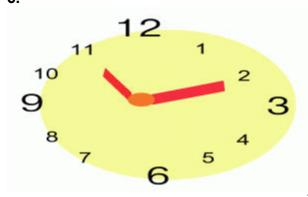
Tip: use 'It's...' at the start of the sentence, and a full stop at the end. For example: 'It's five to one.'

4.



5.



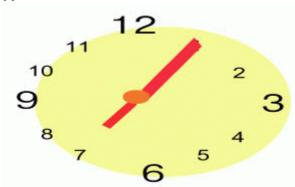


Telling the time


Look at the clocks below and write the correct times.

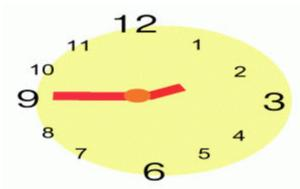
Tip: use 'It's...' at the start of the sentence, and a full stop at the end. For example: 'It's five to one.'

7.



8.



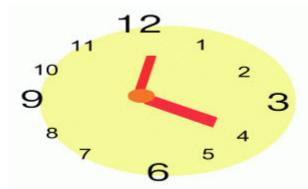


Telling the time


Look at the clocks below and write the correct times.

Tip: use 'It's...' at the start of the sentence, and a full stop at the end. For example: 'It's five to one.'

10.



11.





Telling the time

Look at the clocks below and write the correct times.

Tip: use 'It's...' at the start of the sentence, and a full stop at the end. For example: 'It's five to one.'

Answers:

- 1. It's quarter past nine. *or* It's nine fifteen.
- 2. It's eight o'clock.
- 3. It's half past five. *or* It's five thirty.
- 4. It's one o'clock.
- 5. It's twenty to four. *or* It's three forty.
- 6. It's ten past eleven. *or* It's eleven ten.
- 7. It's five past seven. *or* It's seven oh five.
- 8. It's ten to four. *or* It's three fifty.
- 9. It's quarter to two. *or* It's one forty five.
- 10. It's twenty past twelve. *or* It's twelve twenty.
- 11. It's twenty five past ten. *or* It's ten twenty five.
- 12. It's twenty five to five. *or* It's four thirty five.